
100% of Actual Size Pad Print




Branding area can be moved anywhere within the red line.


100% of Actual Size Direct Digital

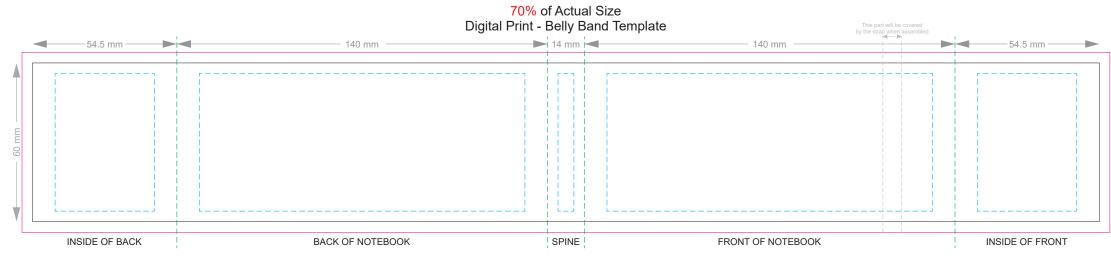


100% of Actual Size Laser Engraving

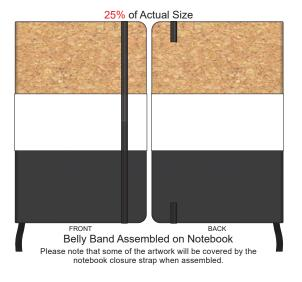


100% of Actual Size Debossing





Artwork will be printed directly onto the product via CMYK printing (no white), colours will not be vibrant due to white ink not being available for this process



Green Line = Fold Lines when assembled on notebook Blue Line = The SIGNIFICANT PRINT AREA (Keep all critical images & text within this box) Black Line = Maximum print area Pink Line = Bleed off to here